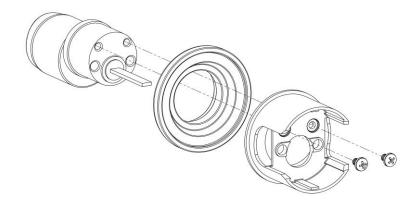
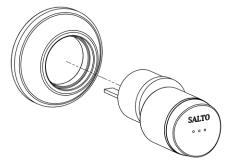


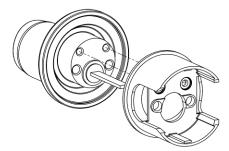
ASSEMBLE THE FIRE SHIELD ONTO THE GEO CYLINDER THROUGH THE CYLINDER COLLAR AND SCALP



STEP 1: Insert the SALTO GEO cylinder into the Cylinder Collar



STEP 2: Put the Fire Shield onto the back of the GEO Cylinder, lining up the mounting holes



STEP 3: Install the two $\#8-32 \times 1/4$ " mounting screws from the screw pack into the top 2 mounting holes in the cylinder through the fire shield.

